INTRODUCTION TO CORN FUTURES

Published date: May 2024



WHAT IS CORN?



- A tall, warm-season annual cereal grass.
- A **starchy** vegetable.
- Its seeds are known as corn which is edible.
- One of the most extensively grown food crops worldwide.



WHERE IS CORN FROM?



Corn is now cultivated in most **U.S.** states. and has become a staple food throughout most of the world.

Corn was domesticated by the natives in **southern Mexico** around 10,000 years ago.

The primary corn production area is:

- the Heartland region
- lowa
- Illinois



CORN PLANTING

The optimum temperature for planting corn is **16-35°C**.

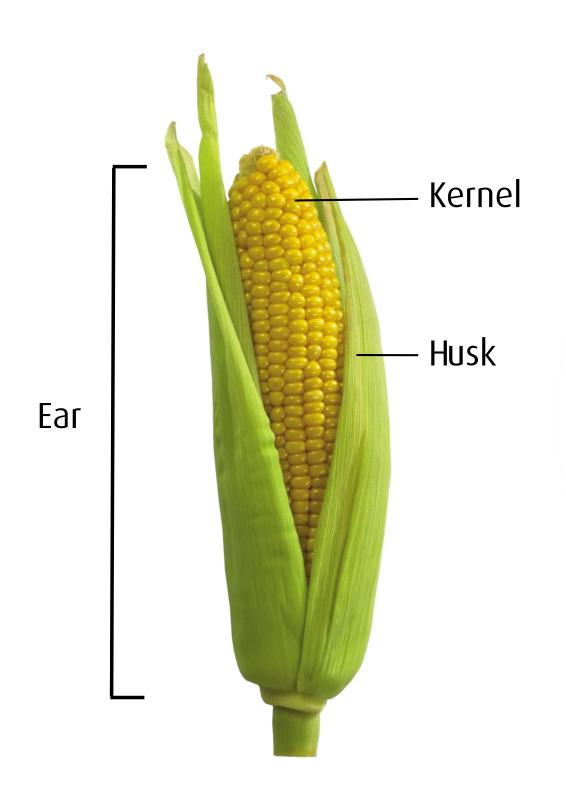
Corn plant requires 6 to 8 hours of direct sunlight daily.

The flowers of corn are **wind**-pollinated.

Corn takes **60 to 100 days** to reach harvest.



STRUCTURE OF CORN



Corn comes as kernels on a cob and is covered by a husk.

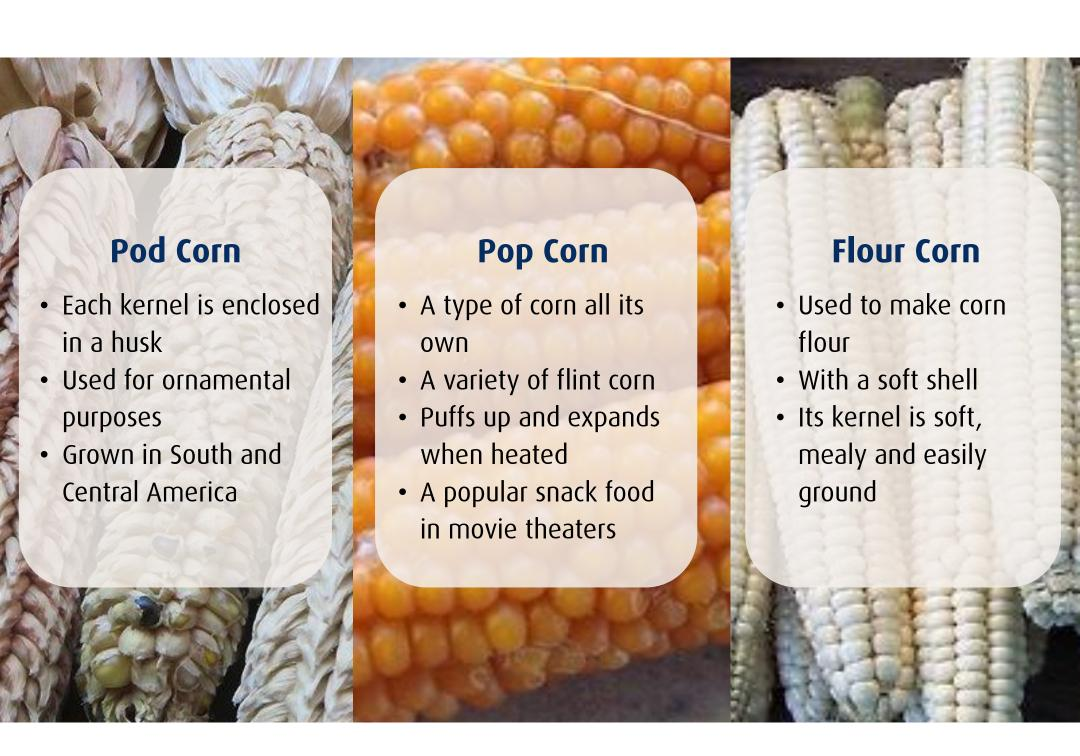


TYPES OF CORN

Flint/Indian Corn **Sweet Corn Dent Corn** Red, white, blue, black Yellow, white or bi- White and yellow Has a dent on top of colour and gold Harder than sweet corn each kernel Standard sugary corn Used for animal feed Is marketed fresh to Used as fall decorations in U.S. and manufactured consumers Mostly grown in Grown in Central and food (e.g. grits, Northern States tortilla chips) South America



TYPES OF CORN





USAGE OF CORN



Human Food

- Third largest plant-based food source worldwide
- Used for staple food (e.g. tortillas, tamales, arepas), popcorn, corn oil, cornstarch, corn syrup

Biofuel

 Corn ethanol is combined with gasoline to produce "gasohol"



USAGE OF CORN



Livestock Feed

- Corn makes up 50 to 70% of the diets of poultry and pigs.
- Corn gluten is used to feed dairy and beef cattle, poultry, and pigs

Industry Raw Material

A raw material for industrial products:

- starch
- oil
- alcoholic beverages
- food sweeteners
- cosmetics





BENEFITS OF CORN

Lower the chances of getting heart disease, cancer and type 2 diabetes.

Prevent colon cancer by feeding healthy bacteria in the digestive tract.


Rich in vitamin C that protects your cells from damage.

Promote better gut health.



DEMAND FOR CORN


The top 5 global importers of corn in 2022 are shown below:



The largest corn importer, **China** imported corn primarily from the **United States** (USD 5.26 billion) in 2022.

SUPPLY OF CORN

The top 5 global exporters of corn in 2022 are shown below:



China, Mexico and Japan are the main destination of corn exports from the **United States**, the largest exporter of corn.



FACTORS AFFECTING DEMAND AND SUPPLY

FOOD CONSUMPTION

Population growth, market development and changes in tastes will influence the demand for corn-based food.





ANIMAL FEED

Corn demand increases when the animal feed consumption for cattle, poultry and pigs increases.

WEATHER

Adverse weather conditions like droughts and frost can negatively affect corn production, thus reducing supply.






PRODUCTION AREA

The absence of well-drained soil with a minimum temperature of 16°C will impact the total production of corn.

GOVERNMENT POLICIES

Import/export policies, trade agreements and exchange rates can impact the global supply of corn.





INDUSTRIAL USE

Industrial usage of corn to produce starch and alcohol will impact the demand for corn.



WHAT ARE CORN FUTURES

A fully electronic, exchange-traded contract listed on CBOT under **CME Group**.

The **most active** and **liquid** market in grains.

Summer months (Jun-Aug in the U.S.) = active period

Winter months (Dec-Feb in the U.S.) = quiet period

A **price-hedging tool** for companies that rely on corn-related products



WHY TRADE CORN FUTURES

Gain leveraged exposure to Corn Futures with a small amount of capital

LEVERAGE

High liquidity that allows easy market entry and exit

LIQUIDITY

Available to trade in both U.S. and Asian market hours

FLEXIBILILTY

Regulated by a central exchange thus minimising trading risk

SECURITY



Corn Futures

Mini Corn Futures

Contract Code

ZC

XC

Underlying Instrument

Corn

Corn

Contract Size

5,000 bushels

1,000 bushels

Minimum Fluctuation

0.25 pt = USD 12.50 (1 pt = USD 50)

0.125 pt = USD 1.25 (1 pt = USD 10)

Settlement Method

Physical delivery

Physical delivery

Contract Month 9 monthly contracts of Mar, May, Sep and 8 monthly contracts of Jul and Dec.

9 monthly contracts of Mar, May, Sep and 8 monthly contracts of Jul and Dec.

Trading Hours

21:30 - 02:15 08:00 - 20:45, 21.30 - 02:20 (Globex) 21:30 - 02:15 08:00 - 20:45, 21.30 - 02:20 (Globex)



CORN FUTURES (ZC)

Trading Examples

Bullish Market



You think the price of ZC will go up and BUY 1 lot @427.75



You close your position and SELL 1 lot @455.00

Gross Profit

- = Price Difference x Contract Size
- = (455.00 427.75) x <u>USD 50</u>
- = USD 1,362.50

Bearish Market



You think the price of ZC will go down and SELL 1 lot @430.25



You close your position and **BUY 1 lot** @406.75

Gross Profit

- = Price Difference x Contract Size
- = (430.25 406.75) x <u>USD 50</u>
- = USD 1,175



MINI CORN FUTURES (XC)

Trading Examples

Bullish Market



You think the price of ZC will go up and BUY 1 lot @427.75



You close your position and SELL 1 lot @455.00

Gross Profit

- = Price Difference x Contract Size
- = (455.00 427.75) x <u>USD 10</u>
- = USD 272.50

Bearish Market



You think the price of ZC will go down and SELL 1 lot @430.25



You close your position and **BUY 1 lot** @406.75

Gross Profit

- = Price Difference x Contract Size
- = (430.25 406.75) x <u>USD 10</u>
- = USD 235





- +603-2080 8678
- helpdeskfutures@hlib.hongleong.com.my



Disclaimer:

The information contained herein is subject to change from time to time. You are advised to read and understand the applicable terms and conditions. The information contained herein is intended for your general information only and should not be relied on for investment purposes or taken as advice. You are advised to make your own independent evaluation of the information provided and obtain independent financial, legal or other advice before making any investment decision. Nothing in this document or the information provided constitutes or forms any part of any advice, offer, inducement, solicitation or invitation to buy or subscribe for any services or securities on Hong Leong Investment Bank Berhad's part. This content has not been reviewed by the Securities Commission Malaysia.